

FIG. 2

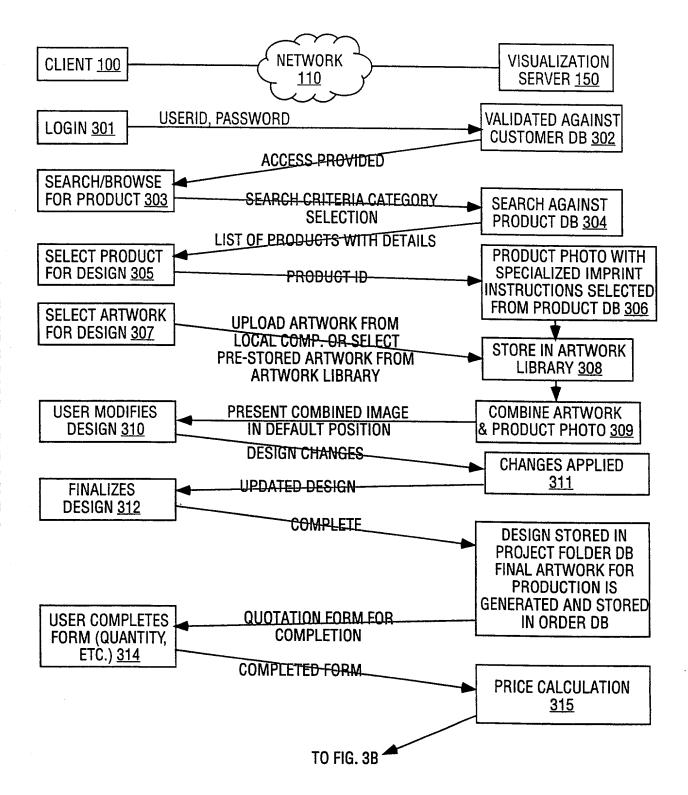


FIG. 3A

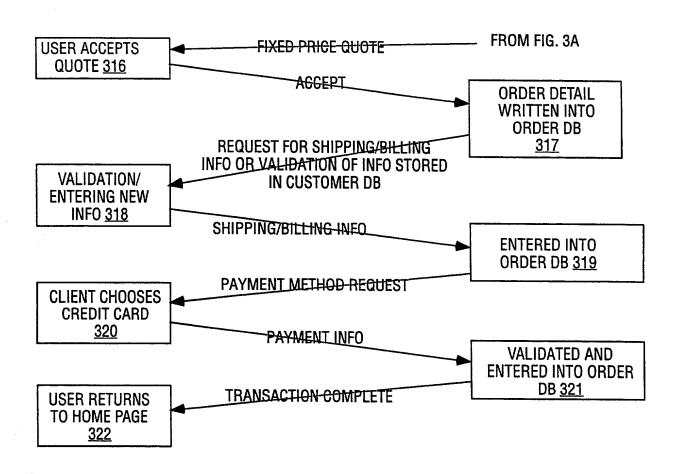
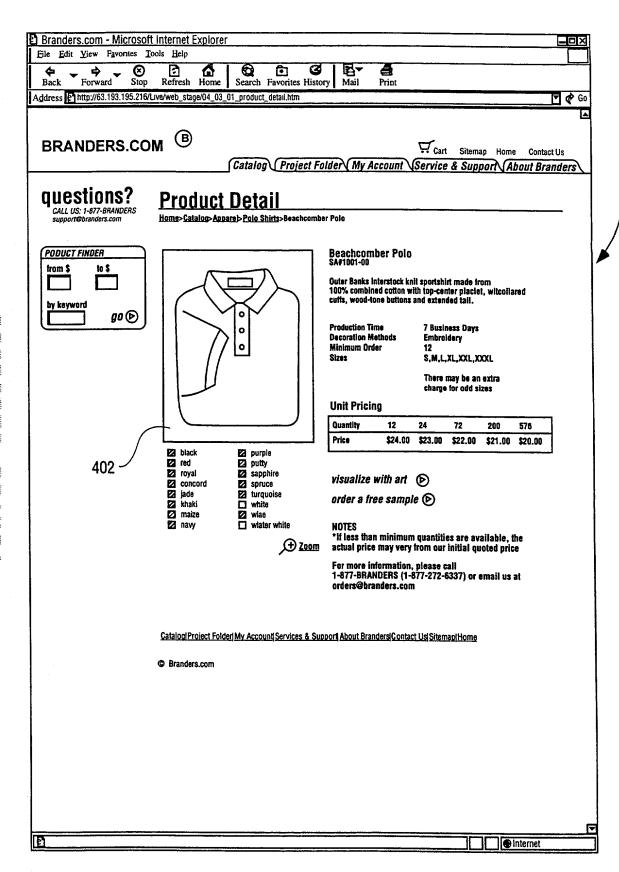


FIG. 3B



400

FIG. 4

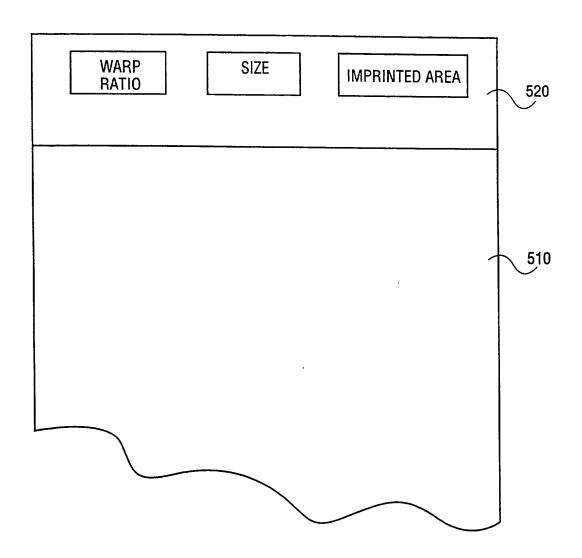


FIG. 5

Branders.com - Microsoft File Edit Yiew Favorites To				
⇔ → → ⊗ Back Forward Stop	Refresh Home Search Favor			
Address http://63.193.195.216/L	ive/web_stage/04_03_01_art_lib.htm			₹ Go
BRANDERS.CO		roject Folder\ My Account	Cart Sitemap Home Conta	ict Us
	Saved Artwork Homes-Catalogs Design Studios-Art Lib.			_
		,		
from \$ to \$	Your uploaded artwork is listed below.	. 10 upidad a new grapnic, go to <u>upid</u>	ad Art.	
by keyword go Upload New Artwork QUESTIONS?	BRANDERS.COM (B)			
CALL US: 1-877-BRANDERS support@branders.com	Name Brander and the			
610	Name: Branders.com_Logo Size: 855k Last Updated: 05/22/99 apply to product delete delete	Name: Branders_B_Logo Size: 1.1MB Last Updated: 05/12/99 apply to product (>> delete (>>)	Name: Branders_B_Logo Size: 1.1MB Last Updated: 05/12/99 apply to product (>> delete (>>)	600
610	BRANDERS.COM Name: Branders.com_Logo Size: 855t Last Updated: 05/22/99 Catalog Project Folder My Account Ser	Communications Name: Dialo_comm_logo Size: 3MB Last Updated: 05/15/99 vices & Support About Branders Conta	act Us Sitemap Home	
	·			∀
9			■ Internet	

FIG. 6

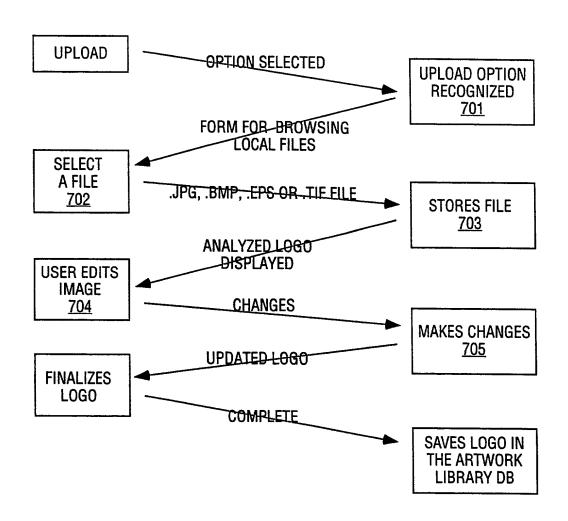


FIG. 7

Branders.com Visualization workspace - Microsoft Internet Explore File Edit View Favorites Tools Help	r re
← → → → ⊗ ② ♠ Q	
Back Forward Stop Refresh Home Search Favorites History Address Phttp://www.branders.com/cgi-bin/BRODR-52693-2601?VizProdNo-BRODR-	y Mail Print
1.24 COS ETIMPS WWW. Brain Costs of Billing Brown - 25030-2001 (ART 100ME BROWN	52693-260
BDANDERS COM (B)	u.
BRANDERS.COM	Cart Sitemap Home Contact Us LOGOUT
Catalog \(\(\text{Project Fol}\)	der My Account Service & Support About Branders
Decian Studio Wor	kanasa / 800
Design Studio Wor Homes-Catalogs-Design Studio-Workspace	kshace 7
Imprint Area Sample	Now you're ready to move and size artwork, add text,
	change colors, check color proofs, and generate quotes. After you make selections to modify text or graphics, click on "Show Changes" to view the changes in the
— щ / <u>ф</u>	click on "Show Changes" to view the changes in the swatch and product photos. To get a quote on your decorated product, click on "quote" at the bottom of the
MAS	decorated product, click on "quote" at the bottom of the page.
SAMPLE	If you need assistance with this screen, please click on the HELP button below.
%	Show changes
07	Product Color Decoration Method Royal:Black ▼ Embrodery ▼
Product Sample	Graphic Controls
	Size Large ∇ positioning
810	Color Original
\sim $\stackrel{\sim}{m}$	
IN SAMPLE	Text Controls
No.	Line 1
\mathcal{H}	Size Large ▼ positioning
	Color Original
	Font Helvetica 🔻
Luna Disa Tua Tana Mila 477	
Luna Pier Two-Tone Microfiber Cap Second S	Line 2 positioning
BRODR-52693-2601	
	COLOR CHISMINA
	Font Times Roman 🔻
	Show changes
	Change artwork
Catalog Project Folder My Account Services & Support About Bra	anders Contact Us Sitemap Home
© Branders.com	
<u>P</u>	●Internet

Elle Epit Yew Favories Tools Help Provact Stop Refresh Home Search Favorites History Mail Print	Branders.com Visualization workspace - Microsoft Inte	ernet Explorer	r	_0×
BRANDERS.COM B		<u>कि</u> छा।	I S → A	
BRANDERS.COM B Catalog Project Folder My Account Service & Support About Brande 900 Design Studio Workspace Home-Catalog-Design Studio-Workspace Home-Catalog-Design Studio-Workspace Imprint Area Sample Now you're ready to move and size artwork, add text change colors, check color profs, and generate quotes. After you make selections to modify text or graphics, cilck on "Show Changes" to view the changes in the swatch and protein for a quote on your decorated product, click on "quote" at the bottom of the page. If you need assistance with this screen, please click on the HELP Dutton below. Product Color Decoration Method MetallicGrey-Black ▼ Silkscreen ▼ Graphic Controls Size Large ▼ positioning Color Original ▼	Back Forward Stop Refresh Home Search Fa	vorites History	Mail Print	
Design Studio Workspace Home-Catalogo Project Folder Mry Account Service & Support About Brande	Address Phttp://www.branders.com/cgi-bin/Branders.storefront/28990	00655/Ext/Vi/GLAS	ASA-149-36	▼ 🚱 Go
Design Studio Workspace Home-Gatalogo-Design Studio-Workspace	DIVANDERS.COM	Project Folde	Cart Sitemap Home Contact Us Cuder My Account Service & Support About Bra	GOUT)
Design Studio Workspace Home-Catalogy-Design Studio-Workspace Now you're ready to move and size artwork, add text, change colors, check color proofs, and generate quotes. After you make selections to modify text or or applics, click on "Show changes" to view the changes in the swatch and product photos. To get a quote on your decorated product, click on "quote" at the bottom of the page. If you need assistance with this screen, please click on the HELP button below.			- 900	
Now you're ready to move and size artwork, add text change colors, check color proofs, and generate quotes. After you mase selections to modify text or graphics. Click on "Show changes" to view the changes in the swatch and product photos. To get a quote on your decorated product, click on "quote" at the bottom of the page. If you need assistance with this screen, please click on the HELP button below. Product Sample Graphic Controls Size Large ▼ positioning Color Original ▼ Positioning Color Gray ▼ Line 2 Line 1 Size 20 Point ▼ positioning Color Gray ▼ positioning Color Gray ▼ positioning Color Gray ▼ positioning Color Gray ▼ positioning Text Controls Line 1 Text Controls Line 2 Size 20 Point ▼ positioning Color Gray ▼ positioning To color Gray ▼ positioning Color Gray ▼ positioning Times Roman ▼ Times Roman ▼ Positioning	<u>Design Studi</u>	<u>io Work</u>	kspace /	
Text Controls Size Text Text				
Product Sample Graphic Controls Size Large ▼ positioning Color Original ▼ Text Controls Line 1 Size 20 Point ▼ positioning Color Gray ▼ Line 2 Size 20 Point ▼ positioning Color Gray ▼ Poolitoning	ш s		change colors, check color proots, and generate quot After you make selections to modify text or graphics, click on "Show Changes" to view the changes in the swatch and product photos. To get a quote on your decorated product, click on "quote" at the bottom of page. If you need assistance with this screen, please click or	es. the
Product Sample Graphic Controls Size Large ▼ positioning Color Original ▼ Text Controls Line 1 Size 20 Point ▼ positioning Color Gray ▼ Line 2 Size 20 Point ▼ positioning Color Gray ▼ Poolitoning			Show changes	
910 Size Large ▼ positioning Color Original ▼ Text Controls Line 1 Size 20 Point ▼ positioning Color Gray ▼ Font Helvetica ▼ Line 2 Size 20 Point ▼ positioning Color Gray ▼ Font Helvetica ▼ Color Gray ▼ Font Times Roman ▼	S m			_
Gray Metallic Travel Mug GLASA-149-362 Gray Metallic Travel Mug GLASA-149-362 Color Gray View PhotoSample™ Font Times Roman ▼ Color Gray Font Times Roman ▼ Color Gray Font Times Roman ▼	Product Sample		Graphic Controls	
Line 1 Size 20 Point ▼ positioning Color Gray ▼ □□□□□ Font Helvetica ▼ □□□□□□ Line 2 Size 20 Point ▼ positioning Color Gray ▼ □□□□□□□□□□□□□□□□□□□□□□□□□□□□□□□□□□□			Color Original	ning DD DD DD
Gray Metallic Travel Mug GLASA-149-362 View PhotoSample™ Size 20 Point ▼ Color Gray Font Helvetica ▼ Line 2 Size 20 Point ▼ Font Times Roman ▼				
Gray Metallic Travel Mug GLASA-149-362 View PhotoSample™ Size 20 Point ▼ Color Gray ▼ Font Times Roman ▼				
Gray Metallic Travel Mug GLASA-149-362 View PhotoSample™ Size 20 Point ▼ positioning Color Gray ▼ Font Times Roman ▼			Font Helpstice	
GLASA-149-362 Size 20 Point	Grav Metallic Travel Mug			
Color Gray	GLASA-149-362 View PhotoSar	nple™ 🎾		nina
Font Times Roman 🗸				
Font Times Roman 🔽				
			Font Times Roman 🔻	551
Show changes				
Change artwork Delp			Change artwork De help	
Catalogi Project Folder My Account Services & Support About Branders Contact Us Siteman Home	Catalog Project Folder My Account Services & Su	upport About Brande	ndersiContact UsiSiteman Home	
© Branders.com				
[₽] □ □ □ Internet	[2]		Internet	

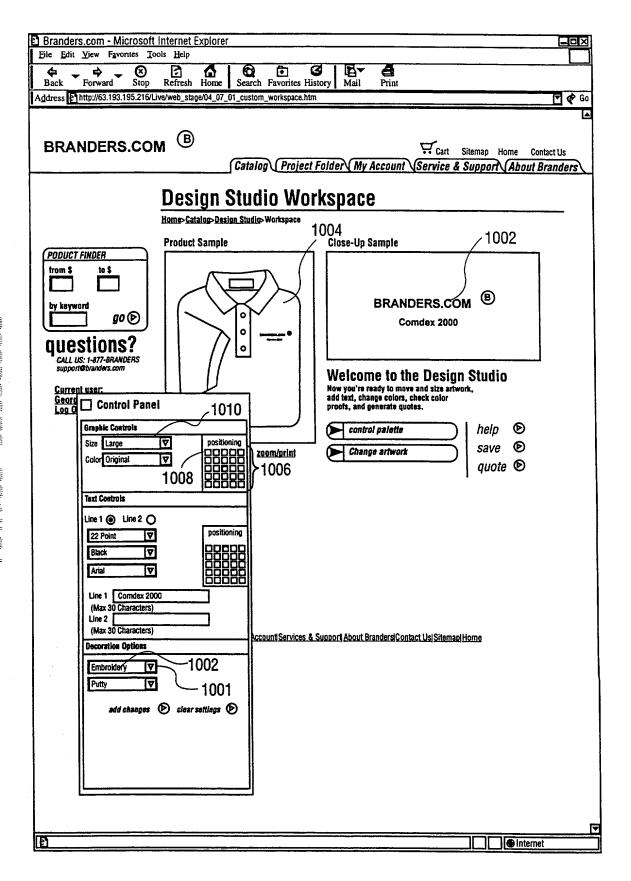


FIG. 10

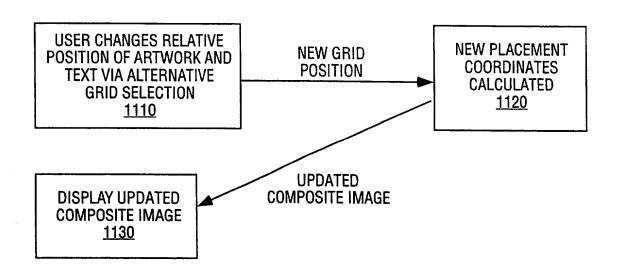


FIG. 11

Branders.com - Microsoft File Edit View Favorites Too	ols <u>H</u> elp				- 0
Back Forward Stop		vorites History Mai			
ddress http://63.193.195.216/Liv					▼ 🕏
BRANDERS.COM		Project Folder\(N	ly Account V	Cart Sitemap Home	
	Quote				
	Home>My Account> Generate Quote	>Quote			
PODUCT FINDER from \$ to \$ by keyword go Edit The Photo Sample Modify Quote	1202	Beachcomber Pold SA#1001-80 Color Decoration Method Stitches Artwork Colors Production Time		204 / modify quote (©) add to card (©)	
QUESTIONS? CALL US: 1-877-BRANDERS Support@branders.com	Quantity & Size				
Current User: George Brett Log Out		L XL XXL	XXXL XXX	αι	
		L XL XXL 20			
	Special Instructions				
	Please Follow Corporate Guide	lines for logo placement	. They may be to	und at www.mycompany.com	•
	Description	Quantity		Unit Price	Amount
	Unit Price Embroidery Run Charge Tap Digitizing Charge	100 10000 Střicho	es .	\$22.00	\$2200.00 \$300.00 \$230.00
	Poly Bag SUBTOTAL				\$50.00 \$2780.00
	Tax (8.25%)				\$212.00
	Shipping (UPS Blue) TOTAL		· · · · · · · · · · · · · · · · · · ·		\$70.00 \$3082.00
		add to card (***************************************
	Gatalogi Project Folderi My Account	Services & Support Abou	t Branders Contac	t Usi Sitemapi Home	
					Internet

FIG. 12

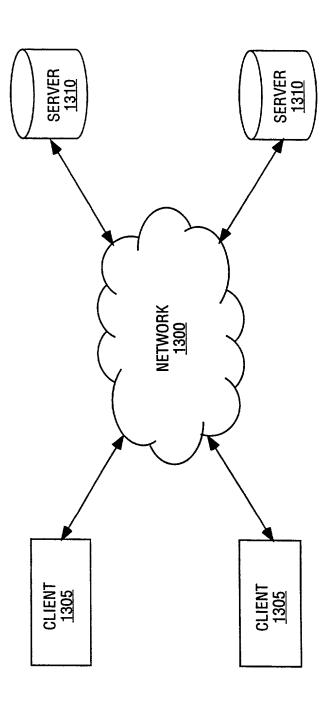


FIG. 13